RECLINER

#3529



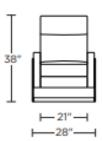
E | W | F

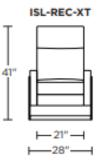
MODERN

Dimensions STANDARD LARGE	W29" / D36-64" / SD23" / H39" / SH19" / AH23" W29" / D36-65" / SD23" / H42" / SH19" / AH23"
Options	Leather or fabric Base finish
Details	Recliner Advanced unidirectional suspension system Down blend pillow top pads on back and seat Premium high-density, high-resiliency foam seat Semi-attached back and seat cushion Single-needle top-stitch
Material	Leather or fabric Metal leg High density or extra firm foam

prices subject to change | delivery not included

ISL-REC-ST





ISL-REC-ST

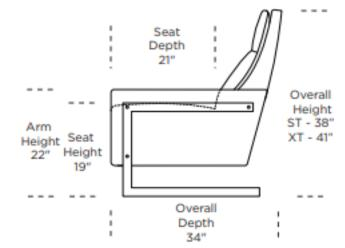


⊢21"⊣ ⊢28"— ISL-REC-XT





<u>−28"</u>−−



ISL-REC-ST

